









DOCUMENT # 200-01

Provincial Protocol Button Battery Ingestion-Pediatrics

Focus

The purpose of this provinical guideline is to provide direction in the care and management of the pediatric patient who presents to any Emergency Department (ED) within BC with either a suspected or confirmed button battery ingestion.

This guideline has been adapted from the Alberta Health Services Emergency Network Provincial Management Pathway-<u>Button Battery Ingestion in Children</u>.

Need to Know

- If at any time a child presents to the Urgent and Primary Care Centre, the child should be redirected to the nearest ED for further assessment.
- The ingestion of a button battery can be devastating and can lead to esophageal injury within two hours post ingestion.
- Clinical presentation can vary according to the size and location of the battery, time of ingestion, age of patient and any co-morbidities.
- Lithium batteries and those 20mm or greater pose the greatest risk in children less than 6 years of age¹.
- All patients who present with a button battery ingestion should be considered a surgical emergency.

Practice Level

Compliance with the provincial guideline is recommended from the following health care professions within their relative scope of practice and job descriptions:

- ED Physician (trainees)
- ED RN, Employed Student Nurse, LPN (awareness only)
- General Surgeon (trainees)
- Gastroenterologists (trainees)
- Ear Nose Throat Specialists (trainees)
- Pediatricians (trainees)
- Nurse Practitioner
- Acute Care Staff

Practice Protocol

- When possible, obtain an accurate patient weight in kilograms/grams or estimated via the Broselow® tape.
- Honey should be administered soon as possible and ideally before the patient reaches the hospital.

*Caution: honey should only be given to children >1 year of age.

Effective date: 01 July 2022 Page 1 of 10

Lithium Cell CR2450 3V 5C

¹ https://www.cmaj.ca/content/193/38/E1498











DOCUMENT # 200-01

- The ED staff should immediately inform the Most Responsible Practitioner of any potential button battery ingestion that presents to the ED.
- Urgent imaging is required as soon as possible if not readily available PTN should be contacted to arrange transport and the child should be transferred to the nearest facility where imaging is available.
- Consider a consult with <u>BC Drug and Poison Information Centre</u> (BC DPIC) when possible.
- The ED physician or NP should consult Pediatric Gastrointestinal or Ear Nose or Throat Specialists **as soon as possible** via the Patient Transfer Network (PTN) to facilitate transfer to the nearest pediatric referral centre. If transfer of care to a pediatric specialist is not possible, then consultation with an adult General Surgeon, Gastroenterologist or ENT is appropriate.

Assessment and Treatment

- Confirmed or suspected esophageal button battery ingestions require urgent removal and should be triaged according to the Canadian Triage and Acuity Scale (CTAS) as a Level 3 or can be assessed by a MRP within 30 min of arrival. If the time of ingestion is unknown or if at any time the child has become hemodynamically unstable, or is showing signs of decline the CTAS level should be escalated as appropriate.
- Assess to ensure that the button battery has not been inserted intranasally or in the ear. If this is suspected skull x-rays maybe required to confirm diagnosis.
- Health care professionals should do the following:
 - Complete patient assessment including a provcation, quality, radiation, severity and time, assessment of pain and associated symptoms;
 - Obtain a full set of vital signs (BP, HR, RR, Temp, O2 Sat, Weight) including a PEWS score;
 - As soon as possible obtain the following diagnostic imaging
 - Posteroanterior (PA) or anteropostero (AP) and lateral chest X-Ray
 - AP Supine radiograph of abdomen; and
 - AP and lateral neck radiograph

*If access to an urgent X-ray is not available within one hour do not delay transfer of the pediatric patient.

- For stable witnessed or suspected/unwitnessed ingestion:
 - If ingestion is less than 12 hours:
 - Give 10 mls of honey every 10 minutes (up to 6 doses) * caution in children less than 1 year of age due to a small risk of infant botulism or
 - Give 1 gram of sucralfate (5mls of 200mg/ml) every 10 minutes (up to 3 doses)
 - Point of care physicians or NP should be aware to look for evidence of a button battery including a "halo" sign on PA view or step-off on a lateral x-ray using magnified views (See appendix C)
 - If ingestion of the button battery timeframe is unknown:
 - Consult Pediatrics specialty for direction, GI, ENT, General Surgery and Anesthesia if appropriate. It maybe possible to manage care in local health authority.
 - Ensure nothing by mouth (NPO) or keep the child fasting if possible (other than as stated above);

Effective date: 01 July 2022 Page 2 of 10



DOCUMENT # 200-01

- Initiate one large bore intravenous (IV) saline lock 22G or 20G or larger; and
- Consider transfer to higher level of care.
- For unstable or unwitnessed ingestions assess for the following conditions:
 - Active bleeding; signs of hematemesis, or melena;
 - o Possible mediastinitis; and
 - Signs of sepsis (temp greater than 38.0C or less than 36.0C, elevated WBC, abnormal HR for age, abnormal RR for age).
 - If any of the above conditions occur prepare for immediate transfer to higher level of care (HLC);
 - Call PTN; depending upon age of the child it maybe possible to manage care within local health authority;
 - Consult Pediatric GI, ENT or General Surgery, Anesthesia; and
 - Prepare patient for endoscopic removal in the OR with ENT, General and Cardiothoracic surgery (if possible).
- Post removal removal management:
 - Acetic Acid Irrigation done in the OR or post op not in the ED
 - If no obvious perforation, irrigation of injured esophageal tissue with 50-150 ml of sterile 0.25% acetic acid to neutralize residual alkali.
 - Irrigate with aliquots, suctioning the excess from the stomach. Product comes sterile, in 250ml bottles and required SAP approval from Health Canada.

Documentation

Document in the patient's designated health record used in your health authority or the electronic equivalent.

All documentation should include the following:

- o if known, the size and number of batteries ingested;
- time of Implementation of treatment, including date and time of physician/NP notification, time to call PTN and estimated/confirmed transfer time;
- o initial assessment and reassessments and interventions; and
- The response to treatment.

Patient and Family Teaching

 Injuries from button batteries can still occur despite removal of the button batteries and therefore caregivers should monitor for symptoms including GI bleeding and vomiting.

Definitions

Pediatric patient in emergency departments (EDs) and health authority-funded health centres: children up to their 17th birthday (16 years + 364 days)

Button battery means small batteries that are usually used to power small electronic devices or watches. They get their name because they are round and resemble buttons or coins. A button cell is a small single cell battery shaped as a squat cylinder typically 5 to 25 mm (0.197 to 0.984 in) in diameter

Effective date: 01 July 2022 Page 3 of 10











DOCUMENT # 200-01

and 1 to 6 mm (0.039 to 0.236 in) high — resembling a button. A metal can forms the bottom body and positive terminal of the cell.

Health care professional means an individual who is a member of a regulated health discipline, as defined by the Health Professions Act, and who practices within scope or role.

Most Responsible Practitioner can refer to either an Emergency Physician or Nurse Practitioner

Order means a direction given by a regulated health care professional to carry out specific activity as part of the diagnostic and/or therapeutic care and treatment to the benefit of a patient. An order may be written (including handwritten and or electronic), verbal, by telephone, or facsimile.

References

- Alberta Health Services (2021). Button Battery Ingestion —Pediatric Protocol. Retrieved from: https://extranet.ahsnet.ca/teams/policydocuments/1/clp-prov-ed-button-battery-peds-hcs-288-01.pdf
- Alberta Health Services (2021). Button Battery Ingestions in Children: A clinical care pathway. Retrieved from: https://extranet.ahsnet.ca/teams/policydocuments/1/klink/et-klink-ckv-button-battery-ingestion-in-children-provincial-pathway.pdf
- Lerner, D. G., Brumbaugh, D., Lightdale, J. R., Jatana, K. R., Jacobs, I. N., & Mamula, P. (2020). Mitigating Risks of Swallowed Button Batteries: New Strategies Before and After Removal. *Journal of pediatric gastroenterology and nutrition*, 70(5), 542–546. https://doi.org/10.1097/MPG.0000000000002649
- National Capital Poison Center (2022). Button Battery Ingestion Triage and Treatment Guidelines. Retrieved from: https://www.poison.org/battery/guideline
- Zipursky, A.R., & Ratnapalan, S. (2021) Button battery ingestions in children. *Canadian Medical Association Journal*, 193(38), E1498. https://www.cmaj.ca/content/193/38/e1498/tab-article-info
 BC Children's Ingested Foreign Bodies: Radiolucent Object

Effective date: 01 July 2022 Page 4 of 10











DOCUMENT # 200-01

Provincial Development Group and Acknowledgments

Provincial Emergency Department Development Group

Jo-Ann Hnatiuk Lead Clinical Initiatives and Programs, Trauma Services BC, PHSA Dr. Garth Meckler Emergency Medical Director, BC Children's Hospital, PHSA Dr. Jeff Ludemann Pediatric Otolaryngologist, BC Children's Hospital, PHSA Heather Hair Director, Emergency Services Network, IHA Sherry Stackhouse Regional Knowledge Coordinator, Emergency Services Network, IHA

Contributors

PHSA

Dr. Genevieve Ernst Trauma Medical Director, BC Children's Hospital, PHSA Dr. Rob Baird, General Surgeon, Trauma Medical Director, BC Children's Hospital, PHSA Melissa Coop Sr. Leader Provincial Education, CHBC, PHSA Catherine Marshall CHBC Regional Coordinator, VCH/PHC Kendra Sih Clinical Pharmacist Specialist Pediatric Emergency Medicine CWHC, PHSA

BCIRPU

Dr. Ian Pike Director, BC Injury Research and Prevention Unit Dr. Shazya Karmali Research Manager, BC Injury Research and Prevention Unit Ms. Samantha Bruin Communications Manager, BC Injury Research and Prevention Unit

VIHA

Dr. Jeff Bishop Pediatric Intensivist, Nanaimo General Hospital, VIHA

FHA

Mary Van Osh, Clinical Nurse Specialist, Emergency Network, FHA Melissa Lee Regional Nurse Educator, Emergency Network Pediatrics, FHA

IHA

Erin McFee Pediatric Clinical Nurse Specialist Maternal Newborn Child and Youth Network, IHA Dr Aron Zuidhof Medical Director Emergency Services Network, IHA Karli Cohen Clinical Nurse Specialist Emergency Services Network, IHA Tannis Anderson, Clinical Nurse Specialist Urgent and Primary Care Network, IHA Laura Beresford Clinical Pharmacy Specialist Pediatrics and Neonatology, KGH, IHA

NHA

Jennifer Begg Executive Lead, Child and Youth Health Program, NHA
Dr. Kirsten Miller, Medical Lead, Child and Youth Health Program, Pediatrician, NHA
Tarah Paulson, Program Specialist, Emergency, Trauma and Transfer Services

FNHA

Dustin Richard Practice Consultant Nursing Services Remote and Rural Practice Team, FNHA

BCDPIC

Debra Kent Clinical Supervisor BC Drug and Poison Information Centre Dr. Christopher DeWitt BC Emergency Medical Toxicologist, SPH

Effective date: 01 July 2022 Page 5 of 10



DOCUMENT # 200-01

UBC

Professor Samson Nashon Head and Professor of Science Education, EDCP, UBC Dr. Douglas Adler Associate Professor, EDCP, UBC

BCEM

Julian Marsden Lead Clinical Resources BC Emergency Medicine Network

Effective date: 01 July 2022 Page 6 of 10

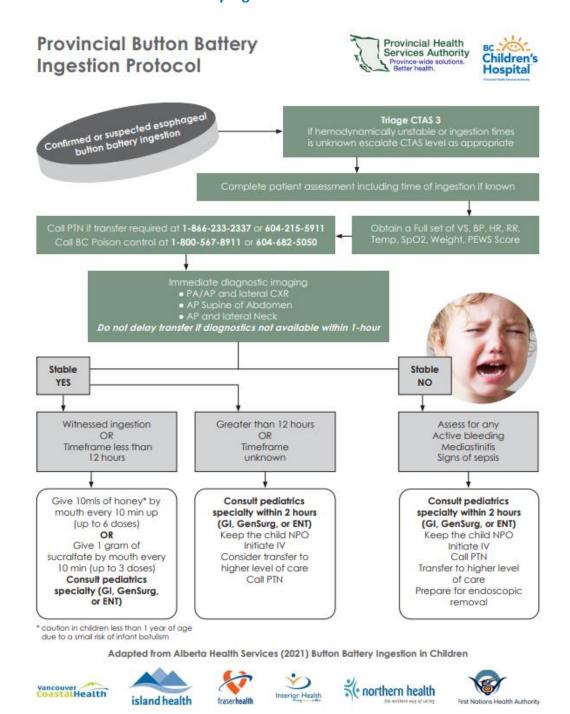




DOCUMENT # 200-01

Appendices

Appendix A: Provincial Button Battery Ingestion Protocol



Effective date: 01 July 2022 Page 7 of 10







Honey: 10 mL of honey by mouth every

age of 12 months

doses. No age criteria.

10 min up to 6 doses to children over the

Sucralfate: sucralfate suspension, 1g/10

mL, 10 mL orally every 10 minutes up to 3





Provincial Protocol Button battery ingestion: Pediatric

proximity to aorta or other

vascular structures

Esophagram to exclude leak

and advance diet as

tolerated

DOCUMENT # 200-01

Appendix B: Management of ingested foreign bodies in children: A Clinical Report of the **NASPGHAN Endoscopy Committee**

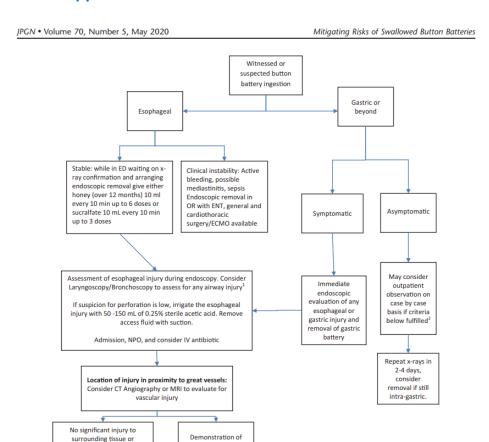


FIGURE 3. Management algorithm for ingestion of button batteries in children. Adapted from Kramer et al (18). ¹Consider airway evaluation if there is pre-operative concern for airway injury (TEF), especially when negative pole of battery in facing anteriorly or if any airway related symptoms are present. ²Criteria for gastric (and beyond) batteries for observation only: no history of prior esophageal disease, no magnet coingestion, and reliable follow-up. May require endoscopic evaluation on a case-by-case basis taking into consideration the timing of the ingestion if it was witnessed; and considering higher risk of injury in patients ≤ 5 years of age and battery size ≥ 20 mm.

injury close to aorta

Consult Cardiothoracic Surgery

Continue NPO and ABX and

consider serial MRI until injury

seen to recede from aorta

Consider repeat esophagram to evaluate for stricture. If presence of hematemesis or UGI bleeding assume aortoenteric fistula and emergently prepare for thoracotomy with CT surgery/ECMO

545 www.jpgn.org

Copyright © ESPGHAN and NASPGHAN. All rights reserved.

Effective date: 01 July 2022 Page 8 of 10



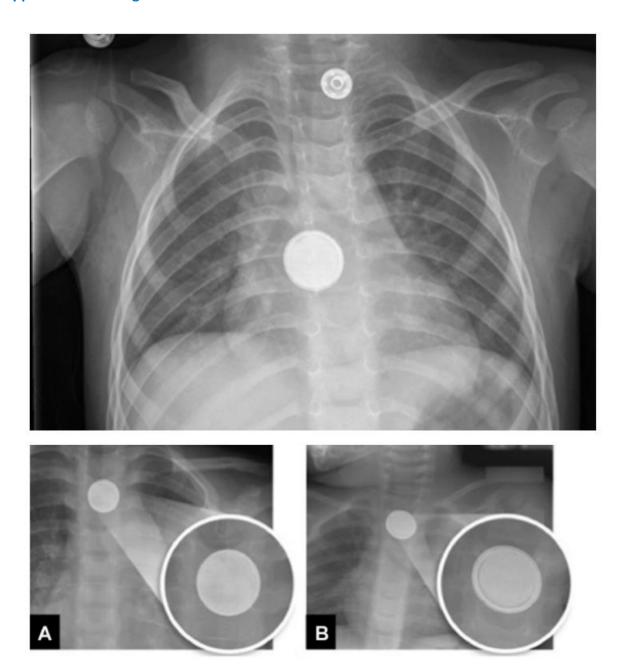






DOCUMENT # 200-01

Appendix C: Halo Sign indicative of BB



A= Coin; B= Button battery with characteristic "halo sign" Jatana KR et al 2013.10

Effective date: 01 July 2022 Page 9 of 10











DOCUMENT # 200-01

Effective Date:	01-July-2022			
First Released:	26-April-2022			
Last Revised:	2-May-2022			
Last Reviewed:	8 Sept-2022			
Approved By:	Regional Health Authorities ED Leads			
Owner:	Provincial Pediatric Emergency Department Leads			
Revision History:	Version	Date	Description/ Key Changes	Revised By
	2	6 Sept 2022		

Effective date: 01 July 2022 Page 10 of 10